Occidental County Sanitation District (A Component Unit of the County of Sonoma)

Independent Auditor's Reports, Management's Discussion and Analysis and Basic Financial Statements

For the Fiscal Year Ended June 30, 2020

Occidental County Sanitation District For the Fiscal Year Ended June 30, 2020

Table of Contents

	Page(s)
Independent Auditor's Report	1-2
Management's Discussion and Analysis (Required Supplementary Information)	3-8
Basic Financial Statements:	
Statement of Net Position	9
Statement of Revenues, Expenses and Changes in Net Position	10
Statement of Cash Flows	11
Notes to the Basic Financial Statements	12-22
Compliance:	
Report on Internal Control Over Financial Reporting and on Compliance and Other Matters Based on an Audit of Financial Statements Performed in Accordance with <i>Government Auditing Standards</i>	23-24



3562 Round Barn Circle, Suite 300 Santa Rosa, CA 95403 (707) 542-3343 • Office (707) 527-5608 • Fax pbllp.com

Independent Auditor's Report

Board of Directors Occidental County Sanitation District Santa Rosa, California

Report on the Financial Statements

We have audited the accompanying financial statements of the Occidental County Sanitation District (the "District"), a component unit of the County of Sonoma, California, as of and for the year ended June 30, 2020, and the related notes to the financial statements, which collectively comprise the District's basic financial statements as listed in the table of contents.

Management's Responsibility for the Financial Statements

Management is responsible for the preparation and fair presentation of these financial statements in accordance with accounting principles generally accepted in the United States of America. This responsibility includes the design, implementation, and maintenance of internal control relevant to the preparation and fair presentation of financial statements that are free from material misstatement, whether due to fraud or error.

Auditor's Responsibility

Our responsibility is to express an opinion on these financial statements based on our audit. We conducted our audit in accordance with auditing standards generally accepted in the United States of America and standards applicable to financial audits contained in *Government Auditing Standards*, issued by the Comptroller General of the United States. Those standards require that we plan and perform the audit to obtain reasonable assurance about whether the financial statements are free from material misstatement.

An audit involves performing procedures to obtain audit evidence about the amounts and disclosures in the financial statements. The procedures selected depend on the auditor's judgment, including the assessment of the risks of material misstatement of the financial statements, whether due to fraud or error. In making those risk assessments, the auditor considers internal control relevant to the entity's preparation and fair presentation of the financial statements in order to design audit procedures that are appropriate in the circumstances, but not for the purpose of expressing an opinion on the effectiveness of the entity's internal control. Accordingly, we express no such opinion. An audit also includes evaluating the appropriateness of accounting policies used and the reasonableness of significant accounting estimates made by management, as well as evaluating the overall presentation of the financial statements.

We believe that the audit evidence we have obtained is sufficient and appropriate to provide a basis for our audit opinion.



Independent Auditor's Report (continued)

Opinion

In our opinion, the financial statements referred to above present fairly, in all material respects, the financial position of the District as of June 30, 2020, and the changes in financial position and cash flows for the year then ended in accordance with accounting principles generally accepted in the United States of America.

Other Matters - Required Supplementary Information

Accounting principles generally accepted in the United States of America require that the management's discussion and analysis as listed in the table of contents be presented to supplement the basic financial statements. Such information, although not a part of the basic financial statements, is required by the Governmental Accounting Standards Board who considers it to be an essential part of financial reporting for placing the basic financial statements in an appropriate operational, economic, or historical context. We have applied certain limited procedures to the required supplementary information in accordance with auditing standards generally accepted in the United States of America, which consisted of inquiries of management about the methods of preparing the information and comparing the information for consistency with management's responses to our inquiries, the basic financial statements, and other knowledge we obtained during our audit of the basic financial statements. We do not express an opinion or provide any assurance on the information because the limited procedures do not provide us with sufficient evidence to express an opinion or provide any assurance.

Other Reporting Required by Government Auditing Standards

In accordance with *Government Auditing Standards*, we have also issued our report dated September 30, 2020, on our consideration of the District's internal control over financial reporting and our tests of its compliance with certain provisions of laws, regulations, contracts, grant agreements and other matters. The purpose of that report is solely to describe the scope of our testing of internal control over financial reporting and compliance and the results of that testing, and not to provide an opinion on the effectiveness of the District's internal control over financial reporting or on compliance. That report is an integral part of an audit performed in accordance with *Government Auditing Standards* in considering the District's internal control over financial reporting and compliance.

Perente a Brinker LLP

Santa Rosa, California September 30, 2020



As management of the Occidental County Sanitation District (the District), we offer readers of the District's financial statements this narrative overview and analysis of the financial activities of the District for the fiscal year ended June 30, 2020. We encourage readers to consider the information presented here in conjunction with the District's financial statements and the accompanying notes to the financial statements.

Reporting Entity

The District is managed by Sonoma Water, which provides administration, engineering, operational and maintenance services. The District is governed by a Board of Directors, which is the County of Sonoma Board of Supervisors. The District is considered an integral part of the County's reporting entity, resulting in the District's financial statements being included in the County's Comprehensive Annual Financial Report.

Please refer to the definition of the reporting entity within the notes to the financial statements for additional detail.

Financial Highlights

Net Position

The assets of the District exceeded its liabilities at the close of the most recent fiscal year by \$5,406,852 (net position). Of this amount, \$782,943 (unrestricted net position) may be used to meet the District's ongoing obligations to citizens and creditors.

Revenues and Contributions

The District recognized total revenues and capital contributions of \$1,161,200 during the fiscal year ended June 30, 2020. This amount includes \$649,866 in operating revenues, \$2,460 in connection fees, and \$508,874 of nonoperating revenues consisting of investment earnings of \$15,674 and intergovernmental revenue \$493,110.

Expenses

The District incurred expenses totaling \$1,371,656 for the fiscal year ended June 30, 2020. This amount represents operating expenses related to the collection, treatment, disposal, and reclamation of effluent.

Change in Net Position

The District recorded an operating loss of \$721,790 for the fiscal year ended June 30, 2020. This loss was offset by net nonoperating revenues totaling \$508,874 as well as \$2,460 in capital contributions resulting in a decrease in net position of \$210,456.

Overview of the Financial Statements

This discussion and analysis is intended to serve as an introduction to the District's financial statements. The District's financial statements are comprised of three components: (1) management's discussion and analysis, (2) financial statements, and (3) notes to the basic financial statements.

Management's Discussion and Analysis

This section is intended to provide a narrative overview that users need to interpret the financial statements. Management's discussion and analysis also provides analysis of key data presented in the financial statements.

Financial Statements

The District is engaged only in business-type activities. The District accounts for its financial activity utilizing fund accounting, specifically enterprise fund accounting, to ensure and demonstrate compliance with finance-related legal requirements. An enterprise fund is a proprietary fund type used to report activities for which a fee is charged to external customers for goods or services provided. The focus of an enterprise fund is the determination of operating income, changes in net position (or cost recovery), financial position, and cash flow. The financial statements presented are the *statement of net position; the statement of revenues, expenses and changes in net position; and the statement of cash flows*.

Notes to the Financial Statements

The notes provide additional information that is essential to a full understanding of the data provided in the financial statements.

Financial Analysis

Net position may serve over time as a useful indicator of the District's financial position. In the case of the District, assets exceeded liabilities by \$5,406,852 at the close of the most recent fiscal year compared to net position of \$5,617,308 as of June 30, 2019. The \$210,456 decrease in net position can be primarily attributed to contributions from Sonoma Water for operations in the amount of \$492,400 and the District's operating loss of \$721,790.

A significant portion of the District's net position (85.5% as of June 30, 2020 compared to 79.9% for June 30, 2019) reflects its net investment in capital assets (e.g., construction in progress and infrastructure). The District uses these capital assets to provide services to citizens; consequently, these assets are not available for future spending.

Condensed Statements of Net Position

	Ju	ne 30, 2019	Ju	ne 30, 2020	Percentage Change
Current and other assets	\$	1,449,732	\$	796,662	-45.0%
Capital assets, net		4,490,150		4,623,909	3.0%
Total assets		5,939,882		5,420,571	-8.7%
Current liabilities		322,574		13,719	-95.7%
Net position:					
Invested in capital assets		4,490,150		4,623,909	3.0%
Unrestricted		1,127,158		782,943	-30.5%
Total net position	\$	5,617,308	\$	5,406,852	-3.7%

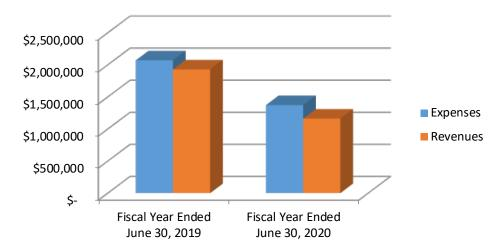
The balance of unrestricted net position of \$782,943 may be used to meet the District's ongoing obligations to citizens and creditors. As of June 30, 2020, the District reports positive balances in all of its categories of net position.

Condensed Statements of Changes in Net Position

	Fiscal Year Ended				Percentage
	June 30, 2019		June 30, 2020		Change
Revenues					
Operating revenues	\$	636,292	\$	649,866	2.1%
Nonoperating revenues		841,692		508,874	-39.5%
Total revenues		1,477,984		1,158,740	-21.6%
Expenses					
Services and supplies		1,955,441		1,218,527	-37.7%
Fiscal agent fees and legal services		3,520		3,357	-4.6%
Depreciation		110,290		149,772	35.8%
Total expenses		2,069,251		1,371,656	-33.7%
Loss before capital contributions		(591,267)		(212,916)	-64.0%
Capital contributions		450,000		2,460	-99.5%
Decrease in net position		(141,267)		(210,456)	49.0%
Net position, beginning of year		5,758,575		5,617,308	-2.5%
Net position, end of year	\$	5,617,308	\$	5,406,852	-3.7%

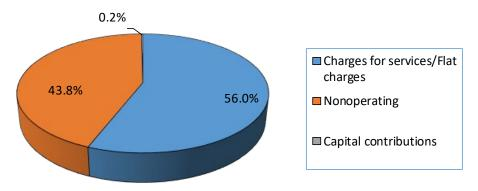
The District's net position decreased by \$210,456 during the fiscal year ended June 30, 2020 compared to a decrease of \$141,267 during the fiscal year ended June 30, 2019. Intergovernmental revenues include funding received from the Sonoma Water totaling \$492,400 in order to allow the District to meet its ongoing operating expenses.

Expenses and Revenues



Total expenses for the District decreased by \$697,595 to \$1,371,656 for the fiscal year ended June 30, 2020 due primarily to decreases in services and supplies. Services and supplies expense decreased by \$736,917. Several factors contributed to this decrease in costs. Maintenance projects on the force main and lift station were completed during the fiscal year ending June 30, 2019. In addition, the costs for trucking and treating wastewater in during the fiscal year ending June 30, 2020 decreased due to a lower volume of treated wastewater and an increased use of Sonoma Water labor and equipment instead of an outside contractor for trucking.

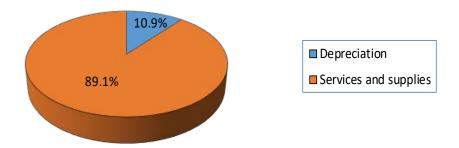
Revenues by Source



Revenues by Source (continued)

Revenues and capital contributions for the fiscal year ended June 30, 2020 totaled \$1,161,200, a decrease of \$766,784 from the preceding fiscal year revenues of \$1,927,984. The decrease in revenues is due in part to the change in revenue received as capital contributions from Sonoma Water (a decrease of \$450,000) and non-operating revenue (a decrease of \$332,818) primarily comprised of operating contributions from Sonoma Water. The rate based charges for services, which represent sewer service charges collected through the tax rolls, represented 56.0% of the District's total revenue and increased by \$13,574 due primarily to a 4.9% increase in the sewer service fee rate. Investment earnings decreased from the preceding year by \$25,928. Intergovernmental revenues of \$492,400, representing 42.4% of District revenues, were received from Sonoma Water towards operating costs.

Expenses by Function



Total expenses for the District for the fiscal year ended June 30, 2020 totaled \$1,371,656. Costs associated with the collection, treatment, and disposal of effluent represent 89.1% of the District's costs. Annual depreciation expense on capital assets (\$149,772) represents 10.9% of total expenses.

Capital Assets

The District's investment in capital assets as of June 30, 2020, amounts to \$4,623,909 (net of accumulated depreciation). Major capital asset activity for the fiscal year ended June 30,2020 included the completion of the truck fill and transfer station at the District's lift station.

	Jun	e 30, 2019	Jun	ne 30, 2020	Percentage % Change
Intangible assets	\$	279	\$	279	0.0%
Construction in progress		2,450,084		251,151	-89.7%
Infrastructure		3,931,872		6,414,336	63.1%
Machinery and equipment		115,824		115,824	0.0%
Accumulated depreciation		(2,007,909)		(2,157,681)	7.5%
Total	\$	4,490,150	\$	4,623,909	3.0%

Additional information on the District's capital assets is in Note C of the financial statement footnotes.

Next Year's Budget and Rates

Budgeted gross expenses, including capital projects expenditures, for the District for the fiscal year ending June 30, 2021 have decreased by \$402,000 (22.1%) for a total of \$1,417,400. The decrease in operational expenses is due to lower planned operations costs for disposal, hauling and intrafund transfers. The decrease in the construction fund is due to the expected completion of the Occidental Automation project.

The following table presents a comparison of the final budget for the fiscal year ended June 30, 2020 and the proposed budgeted expenses for the District for the fiscal year ending June 30, 2021.

	F	iscal Year	F	iscal Year			
		Ended		Ending	I	ncrease /	Percentage
	Ju	ne 30, 2020	Ju	ne 30, 2021	(1	Decrease)	Change
Operations	\$	1,532,400	\$	1,366,400	\$	(166,000)	-10.8%
Construction		287,000		51,000		(236,000)	-82.2%
Total	\$	1,819,400	\$	1,417,400	\$	(402,000)	-22.1%

The sewer service fees were adjusted for the 2020/21 budget year by virtue of a Board approved increase of 4.9%.

The following table illustrates the sanitation service rates and estimated equivalent single dwellings for the District.

		Fiscal Year Ended June 30, 2020		cal Year Ending e 30, 2021	Percentage Change
Rate per Equivalent Single-Family Dwelling	\$	2,387	\$	2,504	4.9%
Number of Equivalent Single-Family Dwellings		273		273	0.0%

Request for Additional Information:

This financial report is designed to provide a general overview of the District's finances for all those with an interest in the District's finances. Questions concerning any of the information provided in this report or requests for additional financial information should be addressed to the Sonoma County Auditor-Controller-Treasurer-Tax Collector's Office, ATTN: Client Accounting Division, 585 Fiscal Drive, Room 100, Santa Rosa, CA 95403.

Occidental County Sanitation District Statement of Net Position June 30, 2020

Assets	
Current assets:	
Cash and investments	\$ 745,685
Accounts receivable	14,861
Due from other governments	503
Total current assets	761,049
Noncurrent assets:	
Accounts receivable, noncurrent portion	35,613
Capital assets not being depreciated:	
Intangible assets	279
Construction in progress	251,151
Capital assets, net of accumulated depreciation:	
Infrastructure	4,368,935
Machinery and equipment	3,544
Total capital assets (net of	
accumulated depreciation)	4,623,909
Total noncurrent assets	4,659,522
Total assets	5,420,571
Liabilities	
Current liabilities:	
Accounts payable and accrued expenses	13,719
Net position	
Net investment in capital assets	4,623,909
Unrestricted	782,943
Total net position	\$ 5,406,852

Occidental County Sanitation District Statement of Revenues, Expenses and Changes in Net Position For the Fiscal Year Ended June 30, 2020

Operating revenues	
Flat charges	\$ 628,711
Charges for services	21,155
Total operating revenues	649,866
Operating expenses	
Services and supplies	1,218,527
Fiscal agent fees and legal services	3,357
Depreciation	149,772
Total operating expenses	1,371,656
Operating loss	(721,790)
Nonoperating revenues	
Investment earnings	15,764
Intergovernmental - State	710
Intergovernmental - Sonoma Water	492,400
Total nonoperating revenues	508,874
Capital contributions:	
Connection fees	2,460
Decrease in net position	(210,456)
Net position - beginning of year	5,617,308
Net position - end of year	\$ 5,406,852

Occidental County Sanitation District Statement of Cash Flows For the Fiscal Year Ended June 30, 2020

Cash flows from operating activities	
Receipts from customers	\$ 626,736
Payments to Sonoma Water - services and supplies	(797,637)
Payments to suppliers	(494,893)
Net cash used in operating activities	(665,794)
Cash flows from noncapital financing activities	
Intergovernmental revenue - State of California	639
Intergovernmental revenue - Sonoma Water	492,400
Net cash provided by noncapital financing activities	493,039
Cash flows from capital and related financing activities	
Acquisition and construction of capital assets	(521,739)
Connection fees	2,460
Net cash used in capital and related financing activities	(519,279)
Cash flows from investing activities	
Interest received	15,764
Net decrease in cash and cash equivalents	(676,270)
Cash and cash equivalents - beginning of year	1,421,955
Cash and cash equivalents - end of year	\$ 745,685
Reconciliation of operating loss to net cash	
used in operating activities	
Operating loss	\$ (721,790)
Adjustments to reconcile operating loss to net cash	
used in operating activities:	
Depreciation	149,772
Change in assets and liabilities:	
Increase in accounts receivable	(23,130)
Decrease in accounts payable and accrued expenses	(70,646)
Net cash used in operating activities	\$ (665,794)

Note A. Summary of Significant Accounting Policies

The District conforms to accounting principles generally accepted in the United States of America (GAAP) as applicable to governmental units. A summary of significant accounting policies is included below.

Defining the Financial Reporting Entity

The Occidental County Sanitation District (the District) is managed by Sonoma Water, which provides engineering, administration, operational, and maintenance services. The District is a distinct legal entity from Sonoma Water and was formed by action of the Sonoma County Board of Supervisors. The District is responsible for maintaining and operating the local sanitation collection systems, pump stations, and treatment plants.

Component Unit Reporting

The District is governed by a Board of Directors (the Board) which is the County of Sonoma (the County) Board of Supervisors. The exercise of this oversight responsibility causes the District to be an integral part of the County's reporting entity. Therefore, the District's financial statements are also included in the County's Comprehensive Annual Financial Report as a discretely presented component unit.

New Accounting Pronouncements

The following Governmental Accounting Standards Board (GASB) Statements have been implemented in the current financial statements:

GASB Statement No. 95, Postponement of the Effective Dates of Certain authoritative Guidance. The requirements of this statement are effective for periods effective immediately. The primary objective of this statement provides temporary relief to help governments and other stakeholders in light of the COVID-19 pandemic by postponing the effective dates of certain provisions in Statements and Implementation Guides. The effective dates of future accounting standards described in Note G have been modified based on GASB Statement No. 95.

Note A. Summary of Significant Accounting Policies (continued)

Measurement Focus, Basis of Accounting, and Financial Statement Presentation

The District uses a proprietary (enterprise) fund to account for its activities. An enterprise fund may be used to report any activity for which a fee is charged to external users for goods or services. Enterprise funds are required for any activity whose principal external revenue sources meet any of the following criteria: (1) issued debt is backed solely by fees and charges, (2) the cost of providing services for any activity (including capital costs such as depreciation or debt service) must be legally recovered through fees or charges, or (3) if the government's policy is to establish activity fees or charges designed to recover the cost of providing services.

The District's financial statements are reported using the *economic resources measurement focus* and the *accrual basis of accounting*. All assets and liabilities associated with the operation of the District are included on the statement of net position. Revenues are recorded when earned and expenses are recorded when a liability is incurred, regardless of the timing of related cash flows. Grants and similar items are recognized as revenue as soon as all eligibility requirements imposed by the provider have been met.

Proprietary funds distinguish operating from nonoperating revenues and expenses. Operating revenues and expenses generally result from providing services and producing and delivering goods in connection with a proprietary fund's principal ongoing operations. The principal operating revenues of the District are flat charges and charges for services. Operating expenses for the District include expenses relating to the collection, treatment, disposal, and reclamation of effluent as well as administrative expenses and depreciation on capital assets. All revenues and expenses not meeting this definition are reported as nonoperating revenues and expenses.

When both restricted and unrestricted resources are available for use, it is the District's policy to use restricted resources first, then unrestricted resources as they are needed.

Cash and Investments

The District's cash and investments are pooled with the Treasurer of Sonoma County. The Treasurer also acts as a disbursing agent for the District. The fair value of the investments in the pool is determined quarterly. Realized and unrealized gains or losses and interest earned on pooled investments are allocated quarterly to the District based on its respective average daily balance for that quarter in the County Treasury Investment Pool (the Treasury Pool), an external investment pool.

In accordance with GASB Statement No. 31, "Accounting and Financial Reporting for Certain Investments and External Investment Pools" and GASB Statement No. 72, "Fair Value Measurement and Application", investments are stated at fair value in the statement of net position and the corresponding changes in the fair value of investments are recognized in the year in which the change occurred. The District follows the practice of pooling cash and investments of all funds with the County Treasurer. The fair value of investments is determined annually. Interest earned on pooled investments is allocated quarterly to the appropriate funds based on their respective average daily balance for that quarter.

Note A. Summary of Significant Accounting Policies (continued)

Cash and Investments (continued)

The District applies the provisions of GASB Statement No. 40, *Deposit and Investment Risk Disclosures* – an amendment to GASB Statement No. 3, which requires governmental entities to provide proper footnote disclosures on common deposit and investment risks related to credit risk, interest rate risk and custodial credit risk.

For purposes of the statement of cash flows, the District considers all pooled cash and investments as cash and cash equivalents because the Treasury Pool is used as a demand deposit account. Restricted cash and investments with a maturity of three months or less when purchased are also treated as cash and cash equivalents.

Accounts Receivable

Accounts receivable consists of uncollected fees for sanitation services and flat charges. Flat charges are established annually by the Board and are billed through the County's property tax system. The District does not record an allowance for uncollectible receivables as it deems all receivables as fully collectible.

Capital Assets

Capital assets include land, land improvements, buildings and improvements, machinery and equipment, infrastructure, and intangible assets. Assets that are purchased or constructed are reported at historical cost or at estimated historical cost if actual historical cost is not available. Capital projects spanning multiple years are recorded as construction in progress. Donated capital assets are valued at their estimated fair value on the date of donation.

Maintenance and repair costs are charged to operations when incurred. Improvements to existing assets that significantly increase performance, change capacities or extend useful lives are capitalized. Upon sale or retirement of capital assets, the cost and related accumulated depreciation are removed from the respective accounts and any resulting gain or loss is included in the results of operations.

The District early adopted the provisions of GASB Statement No. 89, *Accounting for Interest Cost Incurred Before the End of a Construction Period*, during the fiscal year ending June 30, 2019.

Assets acquired under capital lease are amortized over the lesser of the useful life of the asset or the lease term. Depreciation and amortization are recognized using the straight-line method over the estimated useful life of the asset.

Note A. Summary of Significant Accounting Policies (continued)

Capital Assets (continued)

The capitalization thresholds and estimated useful lives for capital assets are as follows:

	Capitalization Threshold	Estimated Useful Life
Land	\$ -	N/A
Land improvements	25,000	15 to 50 years
Buildings and improvements:		
Buildings	25,000	50 years
Building improvements	25,000	15 to 20 years
Machinery and equipment	5,000	5 to 20 years
Infrastructure	100,000	25 to 75 years
Intangible Assets		
Computer software	25,000	3 to 10 years
Temporary easements	-	Life of easement
Permanent easements	-	N/A
Construction in progress	Projects expected to exceed the capitalization threshold for the applicable asset class	N/A

Intangible Assets

Intangible assets are stated at cost or estimated historical cost. Intangible assets for the District consist of permanent easements. Permanent easements, including dedicated easements, are stated at cost, estimated historical cost, or fair value and are not amortized.

Net Position

Net position represents the difference between (a) assets and deferred outflows of resources, and (b) liabilities and deferred inflows of resources. Net investment in capital assets consists of capital assets, net of accumulated depreciation. Net position is reported as restricted when there are limitations imposed on its use, either through enabling legislation adopted or through external restrictions imposed by creditors, grantors, or laws or regulation of other governments.

Budget and Budgetary Accounting

The Board adopts a budget annually to be effective July 1st for the ensuing fiscal year for the District. The general manager of Sonoma Water is authorized to transfer budgeted amounts of the District except for transfers between funds or major expense classes (e.g. transfers between capital assets and operating expenses). Such transfers require approval by the County Administrator and/or the Board.

Note A. Summary of Significant Accounting Policies (continued)

Intergovernmental Revenues

Intergovernmental revenues represent contributions from Sonoma Water, state, or federal government for operations.

Capital Contributions

Capital contributions represent financial resources obtained from external sources that are not related to the operations of the District. It is the policy of the District to recognize capital contributions on an accrual basis (when all applicable eligibility requirements are met).

Use of Estimates

The preparation of financial statements requires management to make estimates and assumptions that affect certain reported amounts and disclosures. Accordingly, actual results could differ from those estimates.

Note B. Cash and Investments

The District follows the practice of pooling cash and investments with the County Treasurer. The Investment Oversight Committee has regulatory oversight for all monies deposited into the Treasury Pool.

Interest income earned on pooled cash and investments is allocated quarterly based on the average daily balance of the District during the quarter.

Investment Guidelines

The District's pooled cash and investments are invested pursuant to investment policy guidelines established by the Treasurer and approved by the Board. The objectives of the policy are, in order of priority: safety of capital, liquidity and maximum rate of return. The policy addresses the soundness of financial institutions in which the Treasurer will deposit funds, types of investment instruments as permitted by the California Government Code, and the percentage of the portfolio that may be invested in certain instruments with longer terms to maturity.

Note B. Cash and Investments (continued)

Investment Guidelines (continued)

Permitted investments include the following:

- U.S. Treasury and Federal Agency securities
- Bonds and notes issued by local agencies
- Registered state warrants and municipal notes and bonds
- Negotiable certificates of deposit
- Bankers' acceptances
- Commercial paper
- Medium-term corporate notes
- Local Agency Investment Fund (State Pool) deposits
- Repurchase agreements
- Reverse repurchase agreements
- Securities lending agreements
- Mutual funds and Money market mutual funds
- Collateralized mortgage obligations
- Collateralized time deposits
- Joint powers agreement
- Investment Trust of California (CalTRUST)
- Obligations issued or unconditionally guaranteed by the International Bank for Reconstruction and Development, International Finance Corporation or Inter-American Development Bank

A copy of the County Investment Policy is available upon request from the Treasurer at 585 Fiscal Drive, Room 100, Santa Rosa, California, 95403.

As of June 30, 2020 the fair value of the District's cash and investments was \$745,685 which includes an unrealized gain fair value adjustment of \$5,368. Funds are held in the Treasury Pool managed by the Treasurer, which is not rated by credit rating agencies, and had a weighted average maturity of 787 days as of June 30, 2020. The credit rating and other information regarding specific investments maintained in the Treasury Pool as of June 30, 2020 are disclosed in the County's Comprehensive Annual Financial Report.

Interest Rate Risk

Interest rate risk is the risk that changes in market interest rates will adversely affect the fair value of an investment. Generally, the longer the maturity of an investment, the greater the sensitivity its fair value is to changes in market interest rates. One of the ways that the County Treasurer manages the District's exposure to interest rate risk is by purchasing a combination of shorter term and longer term investments, and by timing cash flows from maturities so that a portion of the portfolio is maturing, or coming close to maturity, evenly over time, as necessary, to provide the cash flow and liquidity needed for operations.

Note B. Cash and Investments (continued)

Custodial Credit Risk

With respect to investments, custodial credit risk generally applies only to direct investments in marketable securities. Custodial credit risk does not apply to a local government's indirect investment in securities through the use of mutual funds or government investment pools (such as the Treasury Pool.)

Credit Risk

Generally, credit risk is the risk that an issuer of an investment will not fulfill its obligation to the holder of the investment. This is measured by the assignment of a rating by a nationally recognized statistical rating organization. The Treasury Pool does not have a credit rating. The District follows the County's policy to purchase investments with the minimum ratings required by the California Government Code. The credit ratings of investments held and other information regarding the Treasury Pool for the fiscal year ended June 30, 2020 are disclosed in the County's Comprehensive Annual Financial Report.

Fair Value Measurements

The District categorizes its fair value measurements within the fair value hierarchy established by generally accepted accounting principles. The hierarchy is based on the valuation inputs used to measure the fair value of the asset. Level 1 inputs are quoted prices in active markets for identical assets; Level 2 inputs are significant other observable inputs; Level 3 inputs are significant unobservable inputs. The District has a recurring fair value measurement for its investment in the Sonoma County Treasury Pool which is valued using significant other observable inputs (Level 2).

Note C. Capital Assets

Capital asset activity for the fiscal year ended June 30, 2020 was as follows:

	July 1, 2019	Increases	Decreases	Transfers & Reclassification	June 30, 2020
Capital assets, not being depreciated:					
Intangibles	\$ 279	\$ -	\$ -	\$ -	\$ 279
Construction in progress	2,450,084	283,531	-	(2,482,464)	251,151
Total capital assets,					
not being depreciated	2,450,363	283,531	-	(2,482,464)	251,430
Capital assets being depreciated:					
Infrastructure	3,931,872	-	-	2,482,464	6,414,336
Machinery and equipment	115,824	-	-	-	115,824
Less accumulated depreciation for:					
Infrastructure	(1,897,399)	(148,002)	-	-	(2,045,401)
Machinery and equipment	(110,510)	(1,770)	-	-	(112,280)
Total capital assets,					
being depreciated, net	2,039,787	(149,772)	-	2,482,464	4,372,479
Total capital assets, net	\$ 4,490,151	\$ 133,759	\$ -	\$ -	\$ 4,623,909

Depreciation expense amounted to \$149,772 for the fiscal year ended June 30, 2020.

Note D. Related Party Transactions

The District is a special district under the Board of Supervisors, and as such, has the same board members as the County. Both the District and Sonoma Water are component units of the County, and therefore, are considered related parties.

The District is managed by Sonoma Water, which provides administration, engineering, operational, and maintenance services. The District does not incur any payroll expenses. Sonoma Water charges the District for services based on direct labor plus overhead for Sonoma Water labor applied to District activities. The overhead rate is reviewed periodically by management to determine its effectiveness.

During the fiscal year ended June 30, 2020, the District paid \$797,637 to Sonoma Water for operational services and \$263,226 for acquisition and construction of capital assets. Of the operational services charges, \$135,337 was related to an agreement to truck sewage to the Airport-Larkfield Sanitation Zone.

During the year ended June 30, 2020, the District received funding from Sonoma Water to allow the District to meet its operating expenses. The total funding received by the District amounted to \$492,400 for the fiscal year ended June 30, 2020.

Note E. Commitments and Contingencies

Commitments

The District has one active construction project as of June 30, 2020. The project is a development and implementation of automation improvements at the treatment plant. As of June 30, 2020, the District's commitments to construction projects included \$251,151 spent to date, with \$78,308 in remaining commitments. The balances spent to date include both internal expenses and expenses paid to outside contractors.

Commitments related to District operations were \$143,598 as of June 30, 2020.

A Cease and Desist Order (CDO) issued by the North Coast Regional Water Quality Control Board (NC Regional Board) required the District to construct a compliance project to address historical discharge permit violations. The NC Regional Board postponed the compliance project due date six months to July 31, 2018, and required a pollution prevention plan project. On February 1, 2018, the District began operating its trucking program to transport wastewater to the Airport-Larkfield-Wikiup treatment plant in order to comply with the CDO. The District has completed upgrades to its treatment facility to better facilitate the trucking program. District staff is working on an agreement with Gold Ridge Resource Conservation District to perform the pollution prevention plan project.

On January 30, 2020, the World Health Organization declared the coronavirus outbreak a "Public Health Emergency of International Concern" and on March 11, 2020, declared it to be a pandemic. Actions taken around the world to help mitigate the spread of the coronavirus include restrictions on travel and quarantines in certain areas, and forced closures for certain types of public places and businesses. The coronavirus and actions taken to mitigate it have had and are expected to continue to have an adverse impact on the economies and financial markets of many countries, including the geographical area in which the District operates. While it is unknown how long these conditions will last and what the complete financial effect will be to the District, the outbreak has not had a material adverse impact to the District's operations to date. However, the future impact of the outbreak is highly uncertain and cannot be predicted. Accordingly, there is no assurance that the outbreak will not have a material adverse impact in the future.

Other Regulatory Matters

The District is subject to Section VII of the Endangered Species Act. Section VII requires that all affected agencies, including the District, consult with fish and wildlife officials before performing any work which might disrupt or harm any endangered or threatened species or their habitat. The District is also subject to Section X of the Endangered Species Act which deals with habitat conservation planning.

Note F. Risk Management

The District is exposed to various risks of loss related torts; theft of, damage to, and destruction of assets; errors and omissions; and natural disasters. The District is covered by the County's self-insurance program, which is accounted for in the County's Risk Management Internal Service Fund. The District is covered under this program for general liability, auto liability, public employees' performance/dishonesty and property insurance.

The County maintains a self-insured retention of \$1,000,000 per occurrence for general and automobile liability. Excess liability coverage is maintained through participation in the California State Association of Counties, Excess Insurance Authority (CSAC-EIA). Limits of this coverage are \$25,000,000.

The County maintains "All Risk" property insurance including flood and earthquake through participation in the CSAC-EIA Property Insurance Program. Limits of coverage are \$800,000,000 per occurrence for All Risk, \$600,000,000 for flood (limits vary in FEMA flood zones) and earthquake coverage with shared limits of \$740,000,000. Deductibles for these perils are \$50,000 per occurrence.

The County of Sonoma is permissibly self-insured for workers' compensation for its employees and volunteers. Excess workers' compensation coverage is obtained through participation in the CSAC-EIA.

The District pays an annual premium to the County for this insurance coverage. Settled claims have not exceeded this coverage for any of the past three fiscal years.

Note G. Future Governmental Accounting Standards

The Governmental Accounting Standards Board (GASB) has released the following standards which will be implemented in future financial statements:

GASB Statement No. 87 – Leases

The requirements of this Statement are effective for periods beginning after June 15, 2021 (FY 2021-22). The objective of this Statement is to better meet the information needs of financial statement users by improving accounting and financial reporting for leases by governments. This Statement increases the usefulness of governments' financial statements by requiring recognition of certain lease assets and liabilities for leases that previously were classified as operating leases and recognized as inflows of resources or outflows of resources based on the payment provisions of the contract. It establishes a single model for lease accounting based on the foundational principle that leases are financings of the right to use an underlying asset. Under this Statement, a lessee is required to recognize a lease liability and an intangible right-to-use lease asset, and a lessor is required to recognize a lease receivable and a deferred inflow of resources, thereby enhancing the relevance and consistency of information about governments' leasing activities.

The impact on the basic financial statements of the District of this pronouncement which has not yet been adopted is unknown at this time.

Note G. Future Governmental Accounting Standards (continued)

GASB Statement No. 92 – Omnibus 2020

The requirements of this statement are effective for the fiscal year ending June 30, 2022. The objective of this statement enhances comparability in accounting and financial reporting by addressing practice issues that have been identified during the implementation and application of certain GASB statements.



3562 Round Barn Circle, Suite 300 Santa Rosa, CA 95403 (707) 542-3343 • Office (707) 527-5608 • Fax pbllp.com

Report on Internal Control Over Financial Reporting and on Compliance and Other Matters Based on an Audit of Financial Statements Performed in Accordance with *Government Auditing Standards*

Independent Auditor's Report

Board of Directors Occidental County Sanitation District Santa Rosa, California

We have audited, in accordance with auditing standards generally accepted in the United States of America and the standards applicable to financial audits contained in *Government Auditing Standards* issued by the Comptroller General of the United States, the financial statements of Occidental County Sanitation District (the "District"), a component unit of the County of Sonoma, California which comprise the statement of net position as of June 30, 2020, the related statements of revenues, expenses and changes in net position and cash flows for the year then ended, and the notes to the financial statements, and have issued our report thereon dated September 30, 2020.

Internal Control over Financial Reporting

In planning and performing our audit of the financial statements, we considered the District's internal control over financial reporting (internal control) to determine the audit procedures that are appropriate in the circumstances for the purpose of expressing our opinion on the financial statements, but not for the purpose of expressing an opinion on the effectiveness of the District's internal control. Accordingly, we do not express an opinion on the effectiveness of the District's internal control.

A deficiency in internal control exists when the design or operation of a control does not allow management or employees, in the normal course of performing their assigned functions, to prevent, or detect and correct misstatements on a timely basis. A material weakness is a deficiency, or combination of deficiencies, in internal control, such that there is a reasonable possibility that a material misstatement of the District's financial statements will not be prevented, or detected and corrected on a timely basis. A significant deficiency is a deficiency, or a combination of deficiencies, in internal control that is less severe than a material weakness yet important enough to merit attention by those charged with governance.

Our consideration of internal control was for the limited purpose described in the first paragraph of this section and was not designed to identify all deficiencies in internal control that might be material weaknesses or significant deficiencies. Given these limitations, during our audit we did not identify any deficiencies in internal control that we consider to be material weaknesses. However, material weaknesses may exist that have not been identified.



Report on Internal Control Over Financial Reporting and on Compliance and Other Matters Based on an Audit of Financial Statements Performed in Accordance with *Government Auditing Standards* (continued)

Independent Auditor's Report (continued)

Compliance and Other Matters

As part of obtaining reasonable assurance about whether the District's financial statements are free of material misstatement, we performed tests of its compliance with certain provisions of laws, regulations, contracts and grant agreements, noncompliance with which could have a direct and material effect on the determination of financial statement amounts. However, providing an opinion on compliance with those provisions was not an objective of our audit and, accordingly, we do not express such an opinion. The results of our tests disclosed no instances of noncompliance or other matters that are required to be reported under *Government Auditing Standards*.

Purpose of this Report

The purpose of this report is solely to describe the scope of our testing of internal control and compliance and the results of that testing, and not to provide an opinion on the effectiveness of the District's internal control or on compliance. This report is an integral part of an audit performed in accordance with *Government Auditing Standards* in considering the District's internal control and compliance. Accordingly, this communication is not suitable for any other purpose.

Pesente a Brinku LLP

Santa Rosa, California September 30, 2020